SET LAUFEN PRO B

Washbasin 81095.3





| TECHNICAL DA | TA |
|-----------------------|--|
| Order no. | 81095.3 |
| Certified to | EN 31 |
| Dimensions | 650 x 500 mm |
| Inside dimensions | |
| of the basin | 540 x 320 mm |
| Specification | Charge 104 – 1 centre tap hole |
| Special specification | Charge 142 - without tap hole, without overflow |
| | and without open drain |
| | Charge 156 - 1 centre tap hole, without overflow |
| | and without open drain |
| Weight | 16,6 kg |
| Accessories excl. | Siphon cover, order no. 81995.1 |
| | Pedestal, order no. 81995.0 |
| Mounting acc. excl. | Mounting set M10 x 140 mm, |
| | order no. 89988.2 |
| Colours | see colour table |

SPECIFICATION TEXT

Washbasin LAUFEN PRO B, sanitary ceramic EN 31

dimensions 650 x 500 mm, symmetric

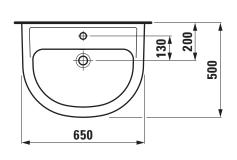
1 centre tap hole

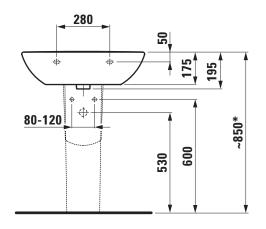
Special feature: overflow channel glazed

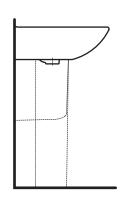
Further options / accessories: Surface refinement LCC (only white option 104), without tap hole/overflow and open drain (only white 000), 1 tap hole/without overflow and open drain (only white 000), siphon cover, pedestal, bathtubs, furniture

Order no. 81095.3

TECHNICAL DRAWINGS / S 1 : 20







^{* =} Effective height must be fixed according to the height of the pedestal.

